Lower Mon Project Update Inland Waterways Users Board Meeting No. 88

Mr. Steve Fritz Project Manager Pittsburgh District Great Lakes and Ohio River Division 28 August 2018



"The views, opinions and findings contained in this report are those of the authors(s) and should not be construed as an official Department of the Army position, policy or decision, unless so designated by other official documentation."

BUILDING STRONG® and Taking Care of People!

LAVE S WER COHIO RIVER DIVISION US Army Corps of Engineers ®



File Name

Lower Mon Bottom Line Up Front

- ✓ Current Schedule: **On Schedule**
 - March 2023 (Early Project Operational, 90% benefits)
 - January 2024 (Early Project Complete)
- ✓ Current Cost: **On Budget**

► TEP – Total Estimated Price, assuming efficient funding, at \$1.12 B, \$1.23 B including all contingencies.
 ✓ Keys:

- 1. \$98M was received thru FY2018 work plan.
- 2. River Chamber Completion Option 3 to be awarded in FY 2018.
- 3. Pool 3 Dredging Task Order # 2 to be awarded in FY 2018.
- 4. Charleroi Stilling Basin to be awarded in FY 2018
- 5. FY2019 President's budget = \$0, potential remains for cost and schedule growth.
- 6. Continue to investigate alternatives to reduce the project's critical path.



NOTE: Funding & schedule information reported does not include the Charleroi Land Chamber or the Port Perry Bridge relocation.



1

Lower Mon - Project Overview

Pre-Project Condition

L/D 4

Post-Project Condition



Charleroi L/D

BUILDING STRONG_® and Taking Care of People!

Major Project Features

- New Dam at Braddock
- New Locks at Charleroi
- Dredging
- Removal of Locks and Dam 3
- Relocations

Financial

- 902 Limit: \$1.76 Billion
- Current Estimate at Completion \$1.2 Billion, including contingencies ^{*1}



Lower Mon - Project Schedule

Major Feature Construction	Last Reported Completion (Mar 2018)	Revised *1
Charleroi M22-M27	FY 2020	
Charleroi Dam Stilling Basin	FY 2021	
Charleroi River Chamber Completion (RCC)	FY 2023	
Dredging Pool 3	FY 2020	
Relocations	Variable	
Lock and Dam 3 Removal	FY 2023	

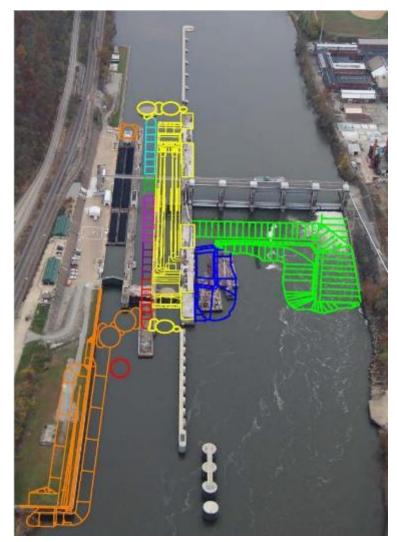
*1 – Assumes receipt of FY 2018 capability





4

Lower Mon – Charleroi Ongoing / Pending Construction Plan



Description	Last Reported Completion	Current Completion (FY18 Work Plan)	Current Completion (No FY18 Work Plan)	Previously Planned Award	Current Planned Award	Option Expires	% Complete
M22-M27	2020	2020	2020	Completed	Aug 14 A	NA	65%
RCC Base	2023	2023	2019	Completed	Sep 15 A	NA	88%
RCC Opt 1	2023	2023	2027	Completed	Aug 17 A	30 Sep 17	12%
RCC Opt 2	2023	2023	2027	Completed	Aug 17 A	30 Sep 18	7%
RCC Opt 3	2023	2023	2027	Nov 17	30 Sep 18	30 Sep 18	NA
RCC Opt 4	2023	2023	2027	Dec 18	Aug 19	31 Mar 20	NA
RCC Opt 5	2023	2023	2027	Nov 20	Sep 20	31 Mar 21	NA
Stilling Basin	2021	2021	TBD	Sep 18	Sep 18	NA	NA
Notoe:							

Notes:

 Risk informed RCC completion is 2027

• Remaining project features not shown on this slide:

- Dredging Award Task Order 2 Sept 2018
- Pool Clearing (FY21 planned award) •
- · Lock and Dam 3 Removal (FY21 planned award)
- Relocations •
- RCC Option 4 at risk (funding)
- Dredging Task Order 3 at risk (funding)



U.S.ARM

BUILDING STRONG_® and Taking Care of People!

4

Charleroi Construction Images



1 - River Chamber Completion Contract Dewatered M2-M6 Cofferbox 2 – M22-M27, Installation of Lower Waler in M23/M24 Cofferbox





Locks and Dams 2, 3, and 4, Monongahela River, PA

/ / /	/	V	/	
Current Project Estimate ^{*1} : \$1.23B (\$2.76B)	ARRA	CG	IWTF	Total
Allocations through FY2014:	\$68,402,740	\$281,175,646	\$281,175,652	\$630,754,038
FY15 Allocation:	(\$141,537)	\$28,015,000	\$28,015,000	\$55,888,463
FY16 Allocation:	NA	\$29,450,000	29,450,000	\$58,900,000
FY17 Allocation:	NA	\$41,005,000	\$41,005,000	\$82,010,000
FY18 Allocation:	NA	\$49,000,000	\$49,000,000	\$98,000,000
FY19 Budget:	NA	\$0	\$0	\$0
Total Allocations to Date:	\$68,261,203	\$428,645,646	\$428,645,652	\$925,552,501
Remaining Balance:		\$154,141,253	\$154,141,247	\$308,282,499
Remaining Balance Change From Last Meeting:				\$ O

Changes: Revised table to show allocations thru 2014 vice 2013. FY18 Work Plan Funding Approved for \$98 M. Not in FY19 Budget.

Funding Overview• Original Authorized Cost:\$556• 902 Limit:\$1.70• ARRA Funding (FY09-FY15):\$68.3• Engine Series\$0.24	 Award Dredging Task Order #2 – FY18 (September) Award RCC Option 3 Award – FY18 (September)
 Engineering & Design Cost: \$694 Supervision & Admin Cost: \$183 Mitigation: \$12N Fully Funded Estimate: \$2.76 	 Current Status of the Project Charleroi M22 – M27 Construction – Considering alternatives to

*1. Total Project Cost update - May 2018. Cost for 90% of project benefits increased from \$1.22B to \$1.23B. Total project cost increased from \$2.73B to \$2.76B.

*2. \$694M includes all Engineering & Engineering During Construction, including \$473M for the Charleroi Land Chamber, \$378 million of which is inflation.

*3. \$183M includes all construction contract Supervision and Administration, including \$120M for the Charleroi Land Chamber, \$102 million of which is inflation.

Note: Red indicates revised from previously reported





Locks and Dams 2, 3, and 4, Monongahela River, PA

Schedule of Remaining Work	Design Initiated	Contract Award	Construction Complete *2	Project Benefits*3	Capitalized Cost Closeout*3
Charleroi River Wall	1-Oct-95	27-Sep-04	30-May-16	2023	2025
Charleroi Emptying Basin	1-Oct-95	30-Sep-13	11-Nov-15	2023	2025
Charleroi River Chamber (M22-M27)	1-Oct-95	15-Aug-14	FY 2020 S	2023	2025
Charleroi Dam Stilling Basin	1-Oct-95	FY 2018 S	FY 2021 S	2023	2025
Charleroi River Chamber Completion	1-Oct-95	16-Sep-15	FY 2023 S	2023	2025
L/D 3 Removal	2020 S	2021 S	FY 2023 S	2023	2025
Dredging	1-Oct-95	29-Sep-17	FY 2020 S	2023	2025
Municipal Relocations *1	1-Oct-95	Multiple	Multiple	NA	2025

* 1: To complete all municipal relocations, multiple relocation agreements are required.

- * 2: Dates are achievable based on the most efficient funding profile (early schedule).
- * 3: Project benefit and close out dates are based on the most efficient funding profile & breaching of Dam 3. Early contract completion for Dam 3 removal extends into 2023.

7

Actual "S"= Scheduled

BUILDING STRONG_® and Taking Care of People!

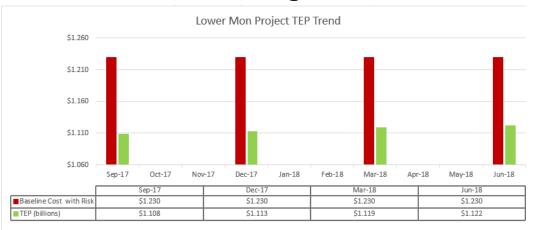


Lower Monongahela River Project Time and Cost Scorecard



Expenditures	No Contingency	Contingency Included	30 June 18
Planned (BCWS)	\$766.3M	\$689.2M	
Earned (BCWP)	\$672.8M	\$712.1M	
Actual (ACWP)	\$706.2M	\$706.2M	
	CPI = 0.95	CPI 1.01	
BCWP: Reports the value (b performed to date. Target:	based on % comp	lete) of the wor	k
Actual as compared to Planr	ned: (<1% = Gree	en); (>1% and <3	3% =
Yellow); and (>3% = Red)			
Values shown reflect project	ct sunk cost of \$5	50.6M thru FY 2	2014.
EAC = \$1.12B TPC = \$1.23	В		

Budget



Baseline Cost with Risk TEP (billions)

BUILDING STRONG_® and Taking Care of People!

Schedule	(Baseline)/(Current Early)	30 June 18
Operational (Realize over 90% of pro	oject Benefits) 2027/2023	
Project Complete	2029 / 2028	



Major Activity Schedule


Activity	Baseline	Current	
RCC Option 3 Award	Nov 2017	30 Sep 2018*	
Dredging Award T.O. 2	30 Sep 2018	30 Sep 2018*	
Stilling Basin Award	30 Sep 2018	30 Sep 2018*	

*Requires Work Plan Funding




Discussion

9



M22-M27 Contract

Flow







Back Up Slide if Needed

Not for presentation unless needed



US Army Corps of Engineers ©

Funding Glide Path and Contingency

	FY 2019	FY 2020	FY 2021	FY 2022	FY 2023	FY 2024	Total
Previous	\$106M	\$72.5M	\$31M	\$16.3M	Not reported thru 2027	Not reported thru 2027	\$225.8M
Revised	\$89M	\$59M	\$15M	\$37M	\$0	\$0	\$200M

Glide Path Assumptions/Comments:

- 1. Efficient funding at these funding levels
- 2. Reasonable, but not all, contingency is included
- 3. Contingency
 - a. Contingency on the \$90% benefits: ~~ \$151M (FY2014)
 - b. Used/Pending: ~~\$28M
 - c. Remaining: ~~\$123M
 - d. Expected/Reasonable Remaining: ~~\$45-\$55M



